

22-23 Climate Survey for Students

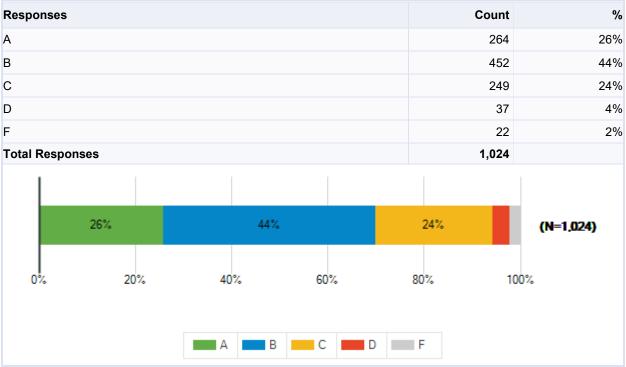
Survey Results

Foster High School

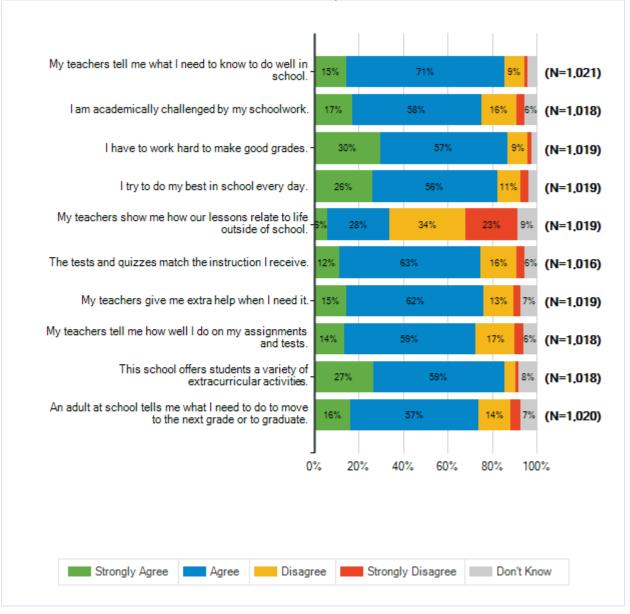
Lamar Consolidated ISD February 1 - March 21, 2023



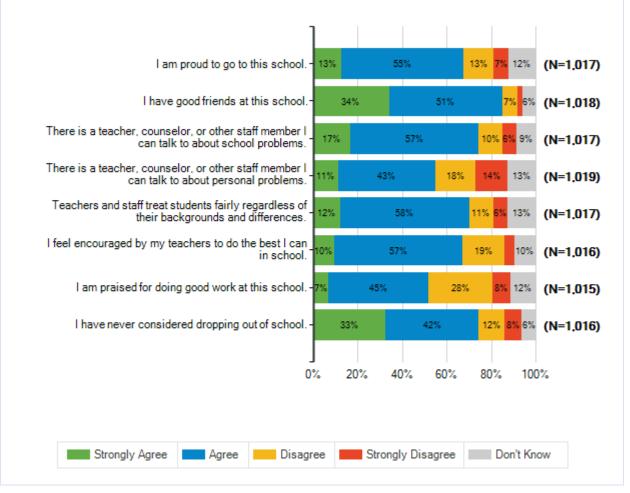
Students receive grades of A, B, C, D or F to report the quality of their work. What grade would you give the overall quality of the education at your school? On this scale, A represents outstanding, C is average and F is failing.



	ibsp	lia a grae wit	h acab af th	a fallowing at	atomonto 2		
нс	ow strongly do you agree or d	Strongly Agree	Agree	Disagree	Strongly Disagree	Don't Know	Total Responses
	My teachers tell me what I	151	721	92	16	41	
(a)	need to know to do well in school.	15%	71%	9%	2%	4%	1,021
		175	589	161	35	58	
b)	I am academically challenged by my schoolwork.	17%	58%	16%	3%	6%	1,018
		304	581	91	17	26	
(c)	I have to work hard to make good grades.	30%	57%	9%	2%	3%	1,019
		269	569	107	34	40	
d)	I try to do my best in school every day.	26%	56%	11%	3%	4%	1,019
	My teachers show me how	60	285	348	237	89	
e)	our lessons relate to life outside of school.	6%	28%	34%	23%	9%	1,019
	The tests and misses match	118	639	165	36	58	
(f)	The tests and quizzes match the instruction I receive.	12%	63%	16%	4%	6%	1,016
		148	629	133	36	73	
(g)	My teachers give me extra help when I need it.	15%	62%	13%	4%	7%	1,019
	My teachers tell me how well	138	602	178	39	61	
h)	I do on my assignments and tests.	14%	59%	17%	4%	6%	1,018
	This school offers students a	270	598	54	14	82	
(i)	variety of extracurricular activities.	27%	59%	5%	1%	8%	1,018
	An adult at school tells me	168	586	147	45	74	
(j)	what I need to do to move to the next grade or to graduate.	16%	57%	14%	4%	7%	1,020



&r	ıbsp						
Ho	w strongly do you agree or d	lisagree wit	h each of th	e following sta	atements?		
		Strongly Agree	Agree	Disagree	Strongly Disagree	Don't Know	Total Responses
	I am proud to go to this	129	560	133	69	126	
(a)	school.	13%	55%	13%	7%	12%	1,017
	I have good friends at this	348	516	71	23	60	
(b)	school.	34%	51%	7%	2%	6%	1,018
	There is a teacher, counselor,	173	584	106	66	88	
(c)	or other staff member I can talk to about school problems.	17%	57%	10%	6%	9%	1,017
	There is a teacher, counselor, or other staff member I can	117	442	186	145	129	
(d)	talk to about personal problems.	11%	43%	18%	14%	13%	1,019
	Teachers and staff treat students fairly regardless of	125	587	110	64	131	
(e)	their backgrounds and differences.	12%	58%	11%	6%	13%	1,017
	I feel encouraged by my	99	584	188	47	98	
(f)	teachers to do the best I can in school.	10%	57%	19%	5%	10%	1,016
	I am praised for doing good	71	456	289	82	117	
(g)	I am praised for doing good work at this school.	7%	45%	28%	8%	12%	1,015
	I have never equidered	332	423	118	78	65	
(h)	I have never considered dropping out of school.	33%	42%	12%	8%	6%	1,016

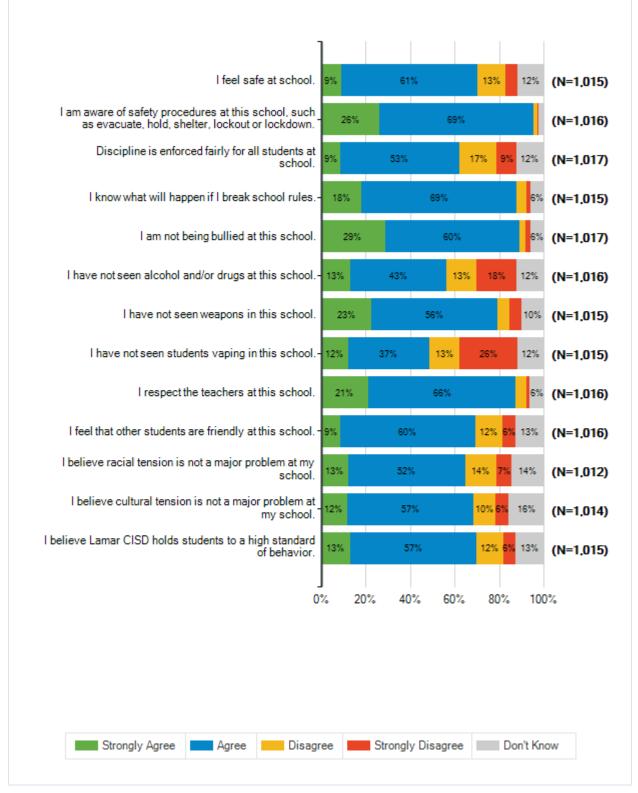


iic	w strongly do you agree or d	isagree wit	n each of the	e following st	atements?		
		Strongly Agree	Agree	Disagree	Strongly Disagree	Don't Know	Total Response
	I receive support that	82	539	213	48	134	
(a)	addresses my individual needs.	8%	53%	21%	5%	13%	1,016
	I receive the support I need to	102	606	148	61	97	
b)	prepare for the next grade level/life after high school.	10%	60%	15%	6%	10%	1,014
		106	671	113	25	100	
c)	My teacher(s) is/are available when needed.	10%	66%	11%	2%	10%	1,015
		137	590	150	56	84	
(d)	I adapt to changes easily.	13%	58%	15%	6%	8%	1,017
		118	554	172	96	78	
(e)	I handle frustrations well.	12%	54%	17%	9%	8%	1,018
	I can complete all my	152	578	164	55	68	
(f)	assignments in a timely manner.	15%	57%	16%	5%	7%	1,017
	I receive support that addres	ses my indivi	idual needs 8	% 531	6 2	1% 13% ((N=1,016)
	I receive the support I ne grade le	ed to prepare evel/life after l	for the next high school.	0%	60%	15% <mark>6%</mark> 10% ((N=1.014)
	My teacher(s) is/ar	e available wl	hen needed 1	0%	66%	11% 10% ((N=1,015)
	I	adapt to char	nges easily ·	13%	58%	15% <mark>6%</mark> 8% ((N=1,017)
		l handle frust	rations well 1	2% 5	i4%	17% 9% 8% (N=1.018)
	I can complete all my assign	ments in a tim	ely manner	15%	57%	16% 7% ((N=1,017)
			 ۵%	20% 4	40% 60%	80% 100%	
				,			

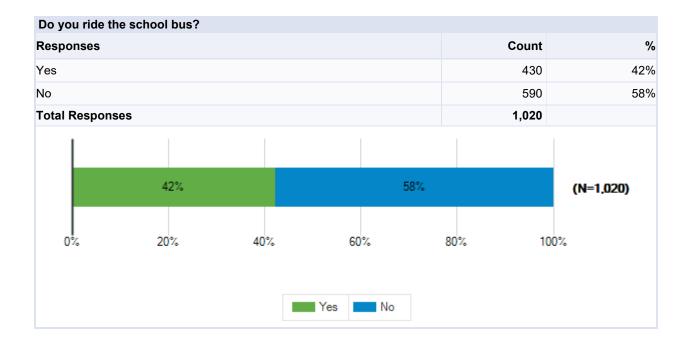
Ho	w strongly do you agree or d	isagree wit	h each of the	following st	atements?		
		Strongly Agree	Agree	Disagree	Strongly Disagree	Don't Know	Total Response
	A principal, teacher, guidance counselor, or college & career	83	422	264	161	88	
a)	facilitator has given me advice on how to apply for scholarships.	8%	41%	26%	16%	9%	1,018
	A principal, teacher, guidance counselor, or college & career facilitator has given me	72	474	242	146	86	
b)	advice on how to get into college or workforce development programs.	7%	46%	24%	14%	8%	1,020
	A principal, teacher, guidance counselor, or college & career	80	482	239	125	93	
c)	facilitator has explored post- high school career and education paths with me.	8%	47%	23%	12%	9%	1,019
	Career facilitator has gi A principal, teacher, guidanc career facilitator has given	apply for so	cholarships.		26%		N=1,018)
	into college or workforce			·• 40/•	24/0	14/8 0/8	N=1,020)
	A principal, teacher, guidanc career facilitator has e career and	e counselor, xplored post- education pat	high school - 8	% 47%	23%	12% 9% (N=1,019)
			0%	20%	40% 60%	80% 100%	
			070	20.0		2010 1007	

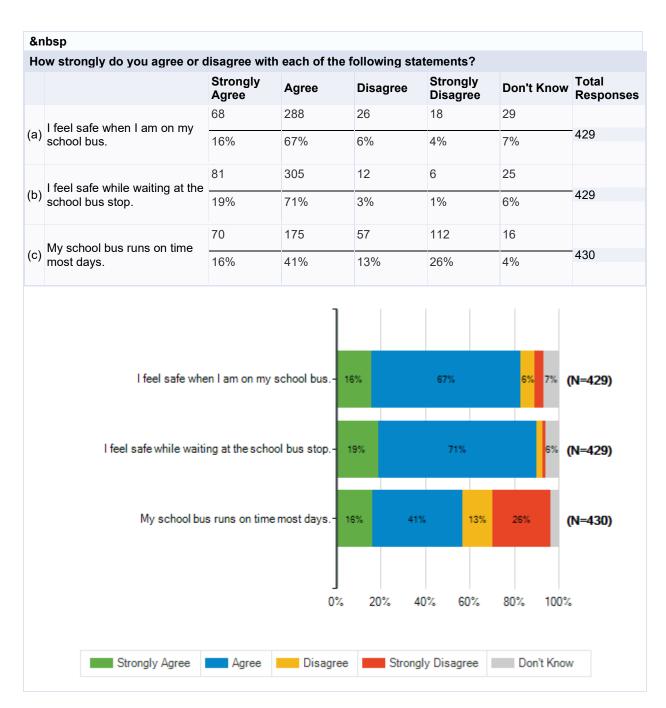
	w strongly do you agree or o	lisagree with	n each of the	following sta	atements?		
		Strongly Agree	Agree	Disagree	Strongly Disagree	Don't Know	Total Response
	My paranta/quardiana aak ma	310	597	57	21	34	
(a)	My parents/guardians ask me about my day at school.	30%	59%	6%	2%	3%	1,019
	My parents/guardians	161	488	215	76	78	
b)	participate in school activities with me.	16%	48%	21%	7%	8%	1,018
	My parents/guardians communicate with my	122	514	194	57	132	
(c)	teachers about how I am doing in school.	12%	50%	19%	6%	13%	1,019
	My parents/guardians or other family members help	213	613	92	44	57	
d)	me with my homework if I ask.	21%	60%	9%	4%	6%	1,019
	My parents/guardians ask m	e about my da	y at school	30%	59%	<mark>6%</mark> (N=1,019)
		_		30%	59%	6% (N=1,019)
	My parents/guardians ask m My parents/guardians parti	_	ol activities				N=1,019) N=1,018)
	My parents/guardians parti My parents/guardians comm	cipate in scho	ol activities with me.		8%	21% 7% 8% (
	My parents/guardians parti My parents/guardians comm about	cipate in scho unicate with n how I am doing	ol activities with me. ny teachers g in school 1	16% 4	8%	21% 7% 8% (N=1,018)
	My parents/guardians parti My parents/guardians comm about My parents/guardians or other	cipate in scho unicate with n how I am doing	ol activities with me. ny teachers g in school 1 ers help me	16% 4	8%	21% 7% 8% (9% 6% 13% (N=1.018)
	My parents/guardians parti My parents/guardians comm about My parents/guardians or other	cipate in scho unicate with n how I am doing family membe	ol activities with me. ny teachers g in school 1 ers help me	16% 4 2% 50	8%	21% 7% 8% (9% 6% 13% (N=1.018) N=1.019)
	My parents/guardians parti My parents/guardians comm about My parents/guardians or other	cipate in scho unicate with n how I am doing family membe	ol activities with me. ny teachers g in school 1 ers help me	16% 4 2% 50 21%	8%	21% 7% 8% (9% 6% 13% (N=1.018) N=1.019) N=1.019)
	My parents/guardians parti My parents/guardians comm about My parents/guardians or other	cipate in scho unicate with n how I am doing family membe	ol activities with me. hy teachers g in school. ers help me rork if I ask.	16% 4 2% 50 21%	8% 1	21% 7% 8% (9% 6% 13% (9% 6% (N=1.018) N=1.019) N=1.019)

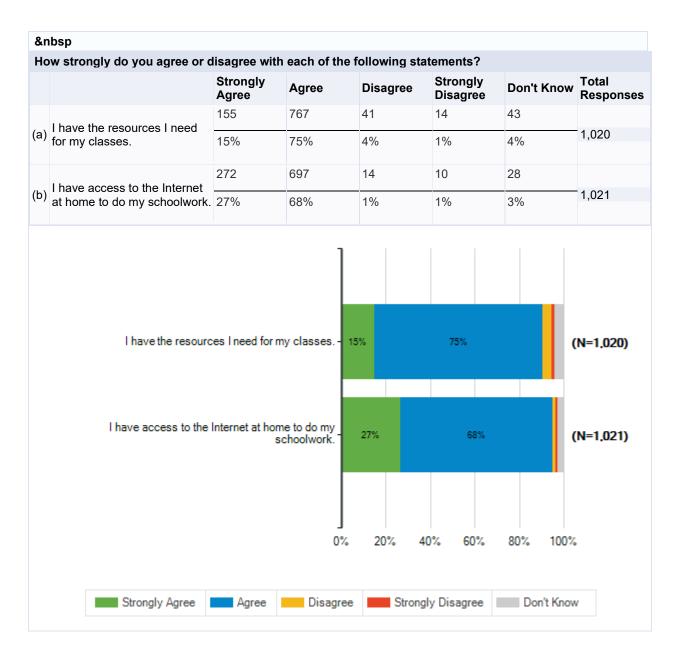
&n	w strongly do you agree or d		h anach af th	o following of	tomonto?		
по	w strongly do you agree or d	Strongly Agree	Agree	Disagree	Strongly Disagree	Don't Know	Total Responses
		95	618	128	53	121	
(a)	I feel safe at school.	9%	61%	13%	5%	12%	1,015
	I am aware of safety	266	701	19	6	24	
b)	procedures at this school, such as evacuate, hold, shelter, lockout or lockdown.	26%	69%	2%	1%	2%	1,016
		89	543	171	87	127	
(c)	Discipline is enforced fairly for all students at school.	9%	53%	17%	9%	12%	1,017
	I know what will happen if I	186	705	46	16	62	
(d)	break school rules.	18%	69%	5%	2%	6%	1,015
	I am not being bullied at this	293	611	29	23	61	
e)	school.	29%	60%	3%	2%	6%	1,017
	I have not seen alcohol	135	438	135	182	126	
(f)	and/or drugs at this school.	13%	43%	13%	18%	12%	1,016
	I have not seen weapons in	232	572	55	52	104	
g)	this school.	23%	56%	5%	5%	10%	1,015
	I have not seen students	123	372	135	266	119	1 0 1 5
h)	vaping in this school.	12%	37%	13%	26%	12%	1,015
		218	669	49	16	64	
(i)	I respect the teachers at this school.	21%	66%	5%	2%	6%	1,016
		91	612	123	63	127	
(j)	I feel that other students are friendly at this school.	9%	60%	12%	6%	13%	1,016
	I believe racial tension is not	127	527	141	71	146	
k)	a major problem at my school.	13%	52%	14%	7%	14%	1,012
	I believe cultural tension is	119	574	99	62	160	
(I)	not a major problem at my school.	12%	57%	10%	6%	16%	1,014
	I believe Lamar CISD holds	135	574	120	58	128	
m)	students to a high standard of behavior.	13%	57%	12%	6%	13%	1,015



вι	llying						
		Strongly Agree	Agree	Disagree	Strongly Disagree	Don't Know	Total Responses
	If I tell a teacher or other adult	126	553	102	41	193	
a)	that someone is bullying me, that person will do something to help.	12%	54%	10%	4%	19%	1,015
	Studente here meke it eleer	72	461	191	100	190	
b)	Students here make it clear that bullying is not tolerated.	7%	45%	19%	10%	19%	1,014
	Teachers here make it clear	147	602	100	48	117	
(c)	that bullying is not tolerated.	14%	59%	10%	5%	12%	1,014
	If I tell a teacher or oth bullying me, that person v			2%	54%	10% 19% (N=1,015)
				2%	54%	10% 19% (N=1,015)
		will do somet	hing to help. ^{- 1}	2% % 45%	54%		N=1.015) N=1.014)
	bullying me, that person v	will do somet	hing to help. ⁻¹ Illying is not				- -
	bullying me, that person v	will do somet t clear that bu	hing to help. [–] 1 Illying is not tolerated. ^{–7}			10% 19% (
	bullying me, that person v Students here make it	will do somet t clear that bu	hing to help. [–] 1 Illying is not tolerated. [–] 7 Illying is not	% 45%	19%	10% 19% (N=1.014)
	bullying me, that person v Students here make it	will do somet t clear that bu	hing to help 1 Illying is not tolerated7 Illying is not tolerated.	% 45% 14%	59%	10% 19% (10% 12% (N=1.014) N=1.014)
	bullying me, that person v Students here make it	will do somet t clear that bu	hing to help. [–] 1 Illying is not tolerated. [–] 7 Illying is not	% 45% 14%	19%	10% 19% (N=1.014) N=1.014)





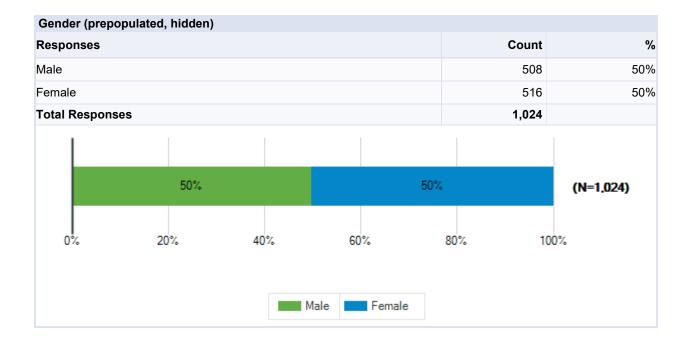


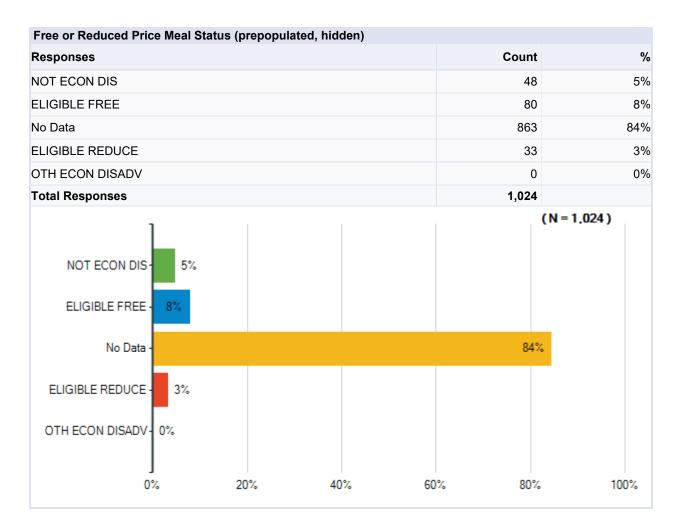
Но	w strongly do you agree or d	lisagree with	each of the	following sta	atements?		
		Strongly Agree	Agree	Disagree	Strongly Disagree	Don't Know	Total Response
		82	565	199	90	81	
a)	My school is kept clean.	8%	56%	20%	9%	8%	1,017
	My school is well-maintained,	131	619	137	53	79	
D)	with working air conditioning and heat, good lighting and well-kept grounds.	13%	61%	13%	5%	8%	1,019
		My school is	kept clean 8%	56'	%	20% 9% 8% ((N=1.017)
	My school is well-ma conditioning and heat, go	intained, with	working air		61%		(N=1.017) (N=1.019)
	My school is well-ma conditioning and heat, go	intained, with	working air d well-kept - 1;				
	My school is well-ma conditioning and heat, go	intained, with	working air d well-kept - 1;	176			N=1,019)

	Strongly Agree	Agree	Disagree	Strongly Disagree	Don't Know	Total Responses
All students have equitable	119	639	98	31	131	
access and opportunity to succeed.	12%	63%	10%	3%	13%	1,018
The district distributes	90	588	97	27	217	
resources equitably to all schools in the district.	9%	58%	10%	3%	21%	1,019
The campus equitably	104	640	59	33	183	
families of diverse backgrounds.	10%	63%	6%	3%	18%	1,019
Curriculum materials are	93	559	83	39	246	
culturally diverse.	9%	55%	8%	4%	24%	1,020
The district distribute	s resources eo schools in	quitably to all n the district. = s	% 58	3% 1(0% 21% (N=1,019)
The campus equitably repres	ents students	and families		63%	6% 18% (N=1,019)
	of diverse b	ackgrounds.				N 1,013)
Curriculum mate	erials are cultu	rally <mark>d</mark> iverse 9	% 55	% <mark>8</mark> %	⁶ 24% (N=1,020)
	access and opportunity to succeed. The district distributes resources equitably to all schools in the district. The campus equitably represents students and families of diverse backgrounds. Curriculum materials are culturally diverse. All students have equitable The district distribute	All students have equitable access and opportunity to succeed. 12% The district distributes resources equitably to all schools in the district. 90 The campus equitably represents students and families of diverse backgrounds. 104 Curriculum materials are culturally diverse. 93 All students have equitable access and opportunity to all schools in the district. 93 The campus equitably represents students are culturally diverse. 9% The district distributes resources explicitly diverse. 9% The district distributes resources explicitly diverse. 9%	All students have equitable access and opportunity to succeed. 12% 63% The district distributes resources equitably to all schools in the district. 90 588 The campus equitably represents students and families of diverse backgrounds. 104 640 Curriculum materials are culturally diverse. 93 559 All students have equitable access and opportunity to succeed. 9% 55%	All students have equitable access and opportunity to succeed. 12% 63% 10% The district distributes resources equitably to all schools in the district. 90 588 97 The campus equitably represents students and families of diverse backgrounds. 104 640 59 Curriculum materials are culturally diverse. 93 559 83 Q% 55% 8% 10%	All students have equitable access and opportunity to succeed. 12% 63% 10% 3% The district distributes resources equitably to all schools in the district. 90 588 97 27 9% 58% 10% 3% 3% 3% 3% The campus equitably represents students and families of diverse backgrounds. 104 640 59 33 Curriculum materials are culturally diverse. 93 559 83 39 Quittrally diverse. 9% 55% 8% 4%	All students have equitable access and opportunity to succeed. 12% 63% 10% 3% 13% The district distributes resources equitably to all schools in the district. 90 58% 10% 3% 21% The campus equitably represents students and families of diverse backgrounds. 104 640 59 33 183 Curriculum materials are culturally diverse. 93 559 83 39 246 All students have equitable access and opportunity to schools in the district. 9% 55% 8% 4% 24%

		Strongly Agree	Agree	Disagree	Strongly Disagree	Don't Know	Total Responses
	School leaders and staff at	141	646	39	19	173	
(a)	my school are welcoming to families of all cultures.	14%	63%	4%	2%	17%	1,018
	School leaders and staff at my school are welcoming to	142	652	36	13	176	
b)	families of all economic backgrounds.	14%	64%	4%	1%	17%	1,019
	School leaders and staff at my school are welcoming to	141	661	36	13	169	4 000
(c)	families of all races/ethnicities.	14%	65%	4%	1%	17%	1,020
	School leaders and staff at	137	667	26	12	178	
(d)	my school are welcoming to families of all religions.	13%	65%	3%	1%	17%	1,020
	School leaders and staff at my school are welcoming to	131	662	36	14	176	
(e)	families who speak languages other than English.	13%	65%	4%	1%	17%	1,019
	School leaders and staff at my School leaders and staff at my families of al School leaders and staff at my	families of school are w l economic ba	all cultures. velcoming to ackgrounds.	14%	63% 64%	17%	(N=1,018) (N=1,019)
	famili	es of all races	/ethnicities.	14%	65%	17%	(N=1,020)
	School leaders and staff at my	school are w families of a	velcoming to all religions.	13%	65%	17%	(N=1,020)
	School leaders and staff at my families who speak lang	school are w uages other ti	velcoming to han English.	13%	65%	17%	(N=1,019)
			ן 0%	ہ 20% 4	40% 60%	80% 100%	

5 0 0 6 0 0 7 0 0 8 0 312 10 312 312 10 291 1 11 203 203 Total Responses 1,024 1 5 0% 0% 30%	0%	
7 0 0 8 00 0 9 312 312 10 291 1 11 203 203 12 203 1 Total Responses 1,024 1 5 0% 0% 0% 0% 0% 0% 0%		
8 0 0 9 312 312 10 291 291 11 218 203 12 203 10 Total Responses 1,024 1 $5^{-1}_{-0\%}$ 0% 0% 1 $5^{-1}_{-0\%}$ 0% 1 1	0%	
9 312 10 291 11 218 12 203 Total Responses 1,024 5 0% 0% 0%	0%	
10 12 12 12 12 12 12 12	0%	
$ \begin{array}{c cccc} 11 & & & & & & & & \\ 12 & & & & & & & \\ \hline Total Responses & & & & & \\ \hline & & & & & \\ & & & & & \\ & & & & & \\ & & & & $	30%	
12 203 Total Responses 1,024 5 0% 6 0% 7 0% 8 0%	28%	
Total Responses 1,024 5 0% 6 0% 7 0% 8 0%	21%	
(N = 5 0% 6 0% 7 0% 8 0%	20%	
9 30% 10 28% 11 21% 12 20%		

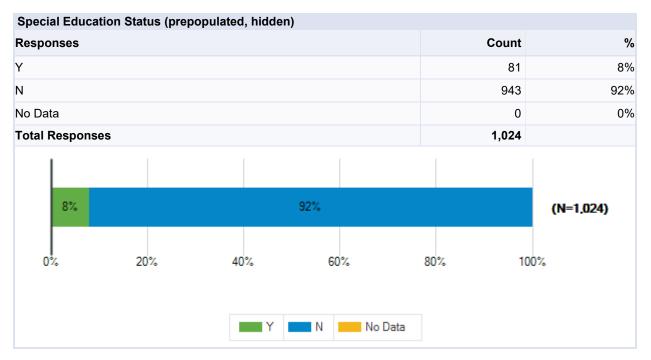


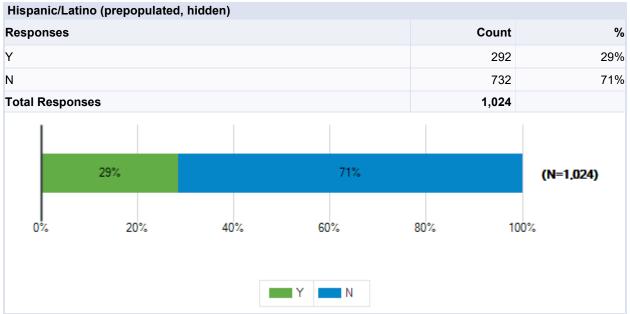


Language Spoken at Home(prepopulated, hidden)		
Responses	Count	%
AFRIKAANS	1	0%
AKAN	0	0%
ALBANIAN, TOSK	0	0%
AMHARIC	2	0%
ARABIC	31	3%
BALINESE	0	0%
BENGALI	1	0%
BOSNIAN	0	0%
BURMESE	0	0%
CAMBODIAN	0	0%
CANTONESE	14	1%
CEBUANO	2	0%
CHAOCHOW/TEOCHIU	0	0%
CHINESE	0	0%
CROATIAN	0	0%
CROW	0	0%
CZECH	0	0%
EFIK	0	0%
ENGLISH	745	73%
ESKIMO	0	0%
ESTONIAN	0	0%
ETHIOPIC	0	0%
EWE	0	0%
FARSI	4	0%
FINNISH	0	0%
FRENCH	3	0%
FUKIEN/HOKKIEN	0	0%
GERMAN	1	0%
GUJARATI	0	0%
HAINANESE	0	0%
HAITIAN-CREOLE	1	0%
НАККА	0	0%
HAUSA	0	0%
HEBREW	0	0%
HINDI	0	0%
HUNGARIAN	0	0%
IBO/IGBO	7	1%
ILONGGO	0	0%

INDONESIAN	1	0%
ITALIAN	0	0%
JAPANESE	0	0%
KACHE	0	0%
KONKANI	0	0%
KOREAN	0	0%
KRIO	0	0%
KURDISH	0	0%
LAOTIAN	0	0%
LINGALA	0	0%
LITHUANIAN	0	0%
LUGANDA	0	0%
MALAY	0	0%
MALAYALAM	1	0%
MANDARIN	7	1%
MANDE	0	0%
MARATHI	0	0%
NATIVE AMERICAN LANGUAGES	0	0%
NEPALI	0	0%
NORWEGIAN	0	0%
No Data	1	0%
ORIYA	0	0%
OTHER LANGUAGES	3	0%
PANJABI	0	0%
PASHTO	0	0%
PILIPINO	9	1%
POLISH	0	0%
PORTUGUESE	4	0%
RUSSIAN	0	0%
SAMOAN	0	0%
SERBIAN	0	0%
SHANGHAI	0	0%
SHONA	0	0%
SIKKIMESE	0	0%
SINDHI	0	0%
SINHALESE	0	0%
SOMALI	0	0%
ѕотно	0	0%
SPANISH	116	11%
SWAHILI	6	1%
SWEDISH	0	0%

TAIWANESE/FORMOSAN/MIN NAN	0	0%
TAMIL	0	0%
TELUGU	0	0%
THAI	0	0%
TIBETAN	0	0%
TIGRINYA	1	0%
TIWA	0	0%
TURKISH	1	0%
UKRAINIAN	0	0%
URDU	9	1%
VIETNAMESE	45	4%
YORUBA	8	1%
Total Responses	1,024	





Race/Ethnicity (prepopulated, hidden)		
Responses	Count	%
White	561	55%
Asian	156	15%
American Indian or Alaskan Native	39	4%
Black or African American	265	26%
Native Hawaiian or Other Pacific Islander	3	0%
Total Responses	1,024	
White 5 Asian 15% American Indian or Alaskan Native 4% Black or African American 26% Native Hawaiian or Other Pacific Islander 0% 0% 20% 40%	5%	0% 100%

